



GCSE (9-1) Mathematics

J560/06 Paper 6 (Higher Tier)

Tuesday 13 June 2017 – Morning

Time allowed: 1 hour 30 minutes

You may use:

- · A scientific or graphical calculator
- · Geometrical instruments
- · Tracing paper



First name	
Last name	
Centre number	Candidate number

INSTRUCTIONS

- Use black ink. You may use an HB pencil for graphs and diagrams.
- Complete the boxes above with your name, centre number and candidate number.
- Answer all the questions.
- Read each question carefully before you start to write your answer.
- Where appropriate, your answers should be supported with working. Marks may be given for a correct method even if the answer is incorrect.
- Write your answer to each question in the space provided.
- Additional paper may be used if required but you must clearly show your candidate number, centre number and question number(s).
- · Do **not** write in the barcodes.

INFORMATION

- The total mark for this paper is 100.
- The marks for each question are shown in brackets [].
- Use the π button on your calculator or take π to be 3.142 unless the question says otherwise.
- · This document consists of 20 pages.



Answer all the questions.

1 This table shows the populations of the four countries of the UK in 2012. All values are given correct to 3 significant figures.

Country	Population
England	5.35×10^{7}
Wales	3.07×10^{6}
Scotland	5.31 × 10 ⁶
Northern Ireland	1.82 × 10 ⁶

		Scotland	5.3	31×10^{6}		
		Northern Ireland	1.8	32×10^{6}		
(a)	Write the population	on of England as an ord	inary nun	nber.		
			(a)			[1]
(b)	Work out the total Give your answer	population of Wales, So in standard form.	cotland ar	nd Northern Ire	land.	
			(b)			[2]
(c)	The total population	on of the UK is predicted	l to reach	73.3 million in	2037.	
		icted percentage increa correct to 2 significant fi		UK population	from 2012 to 2037.	

(c) % [4]

- 2 (a) The scale of a map is 1 cm represents 25 m.
 - (i) The length of a path is 240 m.

Work out the length, in centimetres, of the path on the map.

(a)(i)cm [1]

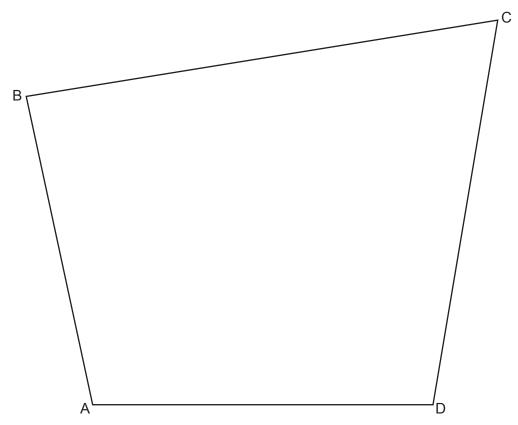
(ii) The scale 1 cm represents 25 m can be written in the form 1:k.

Find the value of *k*.

(ii) $k = \dots [1]$

(b) The scale drawing represents a park.

Scale: 1 cm represents 25 m



A new play area must be

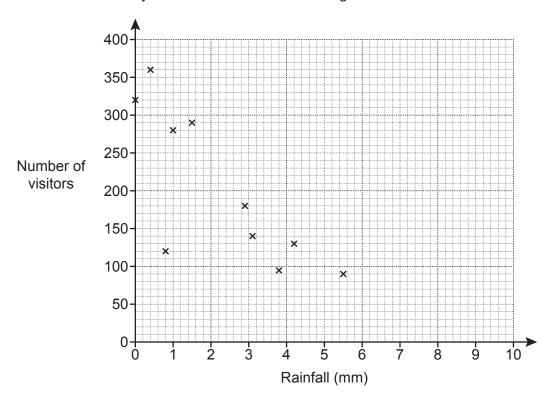
- no more than 150 m from B
- closer to AD than to CD.

Construct and shade the region where the play area can be positioned. Show all your construction lines.

[5]

3 (a) The owner of a tourist attraction records the amount of rainfall, in millimetres, and the number of visitors each day.

The results for 10 days are shown in the scatter diagram.



(i) Circle the outlier on the scatter diagram.

[1]

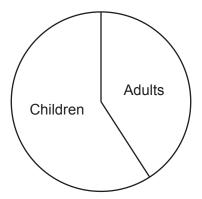
(ii) The owner claims that he would expect around 320 visitors on a day with 2 mm of rainfall.

Does the scatter diagram support his statement? Explain how you made your decision.

(iii) Explain why the scatter diagram should not be used to estimate the number of visitors on a day with 9 mm of rainfall.

.....

(b) The pie chart summarises information about the visitors to the tourist attraction on a different day.



Explain why the pie chart cannot be used to work out how many adults visited on that day.	
	[1]

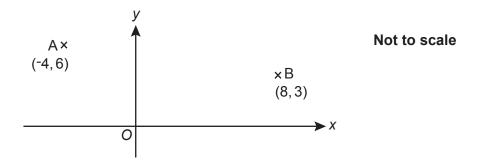
4 In a school, $\frac{2}{3}$ of the students study a language.

Of those students who study a language, $\frac{2}{5}$ study Spanish.

Find the ratio of students who study Spanish to students who do not study Spanish.

.....[3]

5 Point A has coordinates (-4, 6) and point B has coordinates (8, 3).



(a) (i) Find the gradient of line AB.

(a)(i)		[2]
--------	--	-----

(ii) Find the equation of line AB.

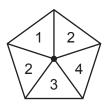
(ii)[2]

(b) Point P has coordinates (0, -2).

Write down the equation of the line parallel to line AB that passes through P.

(b)[2]

6 (a) This is a fair 5-sided spinner.



Ciara spins the spinner twice and records the product of the two scores.

(i) Complete the table.

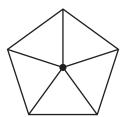
(ii) Find the probability that the product is a multiple of 3.

(b) Ciara makes a different fair 5-sided spinner. She spins the spinner twice and records the product of the two scores.

Ciara says

The probability that the product is negative is 0.48.

Write numbers on the spinner below so that Ciara's statement is correct.



[3]

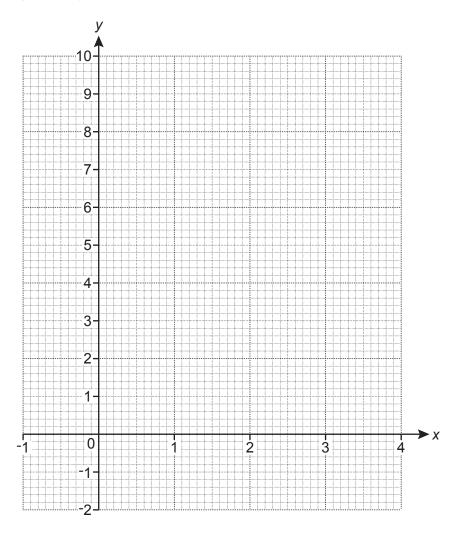
[2]

7 (a) Complete the table for $y = x^2 - 2x$.

X	-1	0	1	2	3	4
У	3	0	-1	0	3	

[1]

(b) Draw the graph of $y = x^2 - 2x$ for $-1 \le x \le 4$.

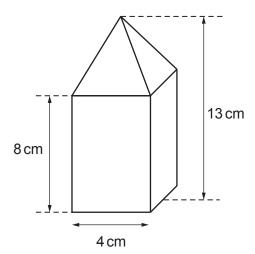


[2]

(c) Use your graph to solve $x^2 - 2x = 2$.

(c)[2]

8 The object below is made from a square-based pyramid joined to a cuboid.



The base of the cuboid and the base of the pyramid are both squares of side $4\,\mathrm{cm}$. The height of the cuboid is $8\,\mathrm{cm}$ and the total height of the object is $13\,\mathrm{cm}$. The total mass of the object is $158\,\mathrm{g}$.

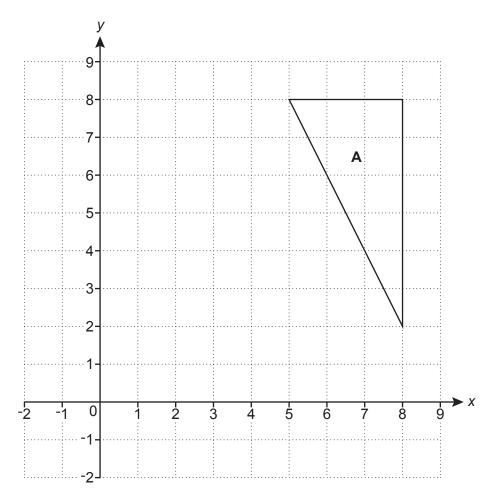
The cuboid is made from wood with density 0.67 g/cm³. The pyramid is made from granite.

Calculate the density of the granite.

[The volume of a pyramid is $\frac{1}{3}$ × area of base × perpendicular height.]

......g/cm³ **[5]**

9 (a) Triangle A is drawn on the grid.



Enlarge triangle **A** with scale factor $\frac{1}{3}$ and centre of enlargement (-1, 5).

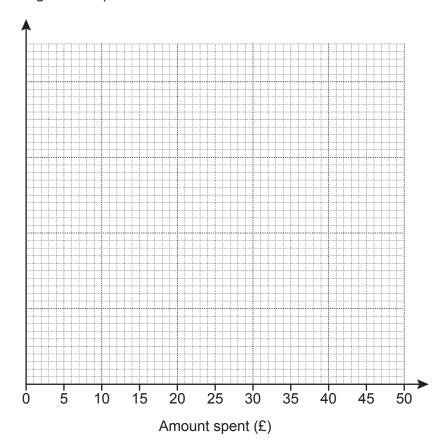
[3]

(b)	Prism P and prism Q are similar. The ratio of the surface area of prism P to the surface area of prism Q is 1:3.		
	(i)	Jay says	
		The height of prism P is one third of the height of prism Q .	
		Explain why he is wrong.	
		[1]	
	(ii)	The volume of prism Q is 86 cm ³ .	
		Calculate the volume of prism P.	
		(b)(ii) cm ³ [3]	

10 Ana records the amount of money spent by 140 customers in her shop on one day.

Amount spent (£a)	Frequency
0 < a ≤ 5	35
5 < a ≤ 10	42
10 < a ≤ 15	20
15 < a ≤ 20	18
20 < a ≤ 30	14
30 < a ≤ 50	11

(a) Draw a histogram to represent this information.



(b) Ana wants to offer a discount to the customers who spend the most money in her shop.

Voucher Save 10% when you spend more than £...

She wants to give the discount to approximately 25% of her customers.

Suggest a suitable amount of money for Ana to use on her voucher. Justify your decision.

.....[4]

11 Sunil makes 7.5 litres of soup, correct to the nearest 0.5 litre. He serves the soup in 300 ml portions, correct to the nearest 10 ml. 24 people order this soup.

Does Sunil definitely have enough soup to serve the 24 people? Show how you decide.

r	C 4 T
	4
	6 TJ

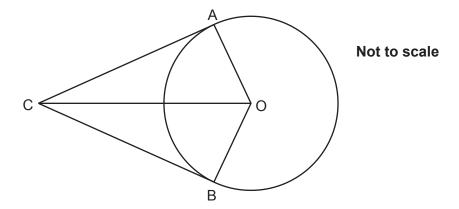
12 y is inversely proportional to the square of x.

Complete the table.

X	10	6	
У	9		4

[4]

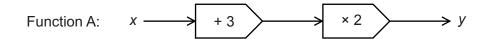
13 A and B are points on the circumference of a circle, centre O. CA and CB are tangents to the circle.



Prove that triangle OAC is congruent to triangle OBC.

	ΓΔ '

14 Here is a function.



(a) Complete the table of values for function A.

X	У
-5	
	11

[2]

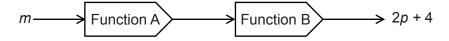
Here is another function.



(b) Find the inverse function of function B.

[2]

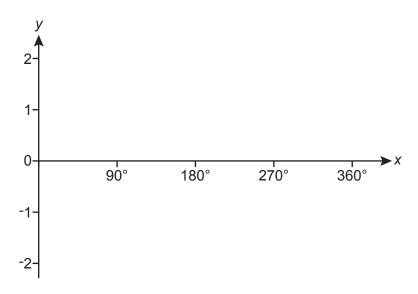
(c) Here is a composite function.



Find an expression for m in terms of p. Give your answer in its simplest form.

(c) $m = \dots [4]$

15 (a) Sketch the graph of $y = \sin x$ for $0^{\circ} \le x \le 360^{\circ}$.



[2]

(b) Solve the equation $5 \sin x = -3$. Give all of the solutions in the range $0^{\circ} \le x \le 360^{\circ}$.

(b)
$$x = \dots^{\circ} \text{ or } x = \dots^{\circ}$$
 [4]

16 (a) Simplify.

$$\frac{3y^3}{y^{-4}}$$

a)[1]

(b) Write as a single fraction in its simplest form.

$$\frac{3}{x-1} + \frac{4}{x+2}$$

(b)[3]

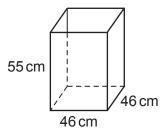
17 Show that $\frac{\sqrt[3]{81}}{3}$ can be written as $3^{\frac{1}{3}}$.

[3]

18 Alvin has a crate in the shape of a cuboid.

The crate is open at the top.

The internal dimensions of the crate are 46 cm long by 46 cm wide by 55 cm high.



Alvin has a stick of length 95 cm.

Alvin places the stick in the crate so that the shortest possible length extends out above the top of the crate.

(a) Calculate the length of the stick that extends out of the crate.

(a)		cm	[4]
-----	--	----	-----

(b) Calculate the angle the stick makes with the base of the crate.

b)° [3]

PLEASE DO NOT WRITE ON THIS PAGE



Copyright Information

OCR is committed to seeking permission to reproduce all third-party content that it uses in its assessment materials. OCR has attempted to identify and contact all copyright holders whose work is used in this paper. To avoid the issue of disclosure of answer-related information to candidates, all copyright acknowledgements are reproduced in the OCR Copyright Acknowledgements Booklet. This is produced for each series of examinations and is freely available to download from our public website (www.ocr.org.uk) after the live examination series.

If OCR has unwittingly failed to correctly acknowledge or clear any third-party content in this assessment material, OCR will be happy to correct its mistake at the earliest possible opportunity.

For queries or further information please contact the Copyright Team, First Floor, 9 Hills Road, Cambridge CB2 1GE.

OCR is part of the Cambridge Assessment Group; Cambridge Assessment is the brand name of University of Cambridge Local Examinations Syndicate (UCLES), which is itself a department of the University of Cambridge.

© OCR 2017